

# The Anti-Bubble Oxygen Sensor

# Noise-Free Measurement Signal



## Stable reproducible yields

Consistent batches and product quality is achieved by reliable oxygen measurement. The proprietary hydrophilic surface finish and tilted tip design prevent bubble accumulation falsifying the results.



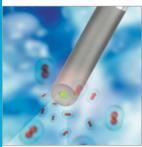
## Hygienic and durable design

The PTFE layer on the OptoCap™ oxygen-sensing element contributes to signal stability by preventing biofouling from affecting measurements. The OptoCap has excellent durability and withstands autoclaving and standard CIP/SIP cycles.



## **Uncompromised reliability**

Pre-batch sensor maintenance, thanks to advanced diagnostics data, ensures that the installed sensor will operate reliably throughout the batch.



### **Exceptional performance**

Low handling time and running costs due to reduced calibration and maintenance needs. This is achieved by an electrolyte-free, one-piece replacement part.



# InPro 6860i HD

# Reliable Oxygen Measurements

Continuous dissolved oxygen (DO) measurement is critical during fermentation and cell culture. The InPro 6860i HD Anti-Bubble™ Oxygen Sensor is mechanically modified with a hydrophilic surface and a tilted tip design to prevent bubble accumulation, therefore creating a highly stable measurement signal. The main cause of signal noise found in fermentation and cell culture is air or oxygen bubbles from the sparger that accumulate on the DO sensor's tip. This creates a noise floor that is difficult to eliminate. Productivity, batch-to-batch consistency and product quality can all be adversely affected. InPro 6860i HD stops bubbles from adhering to the sensor: no bubbles — no noise.



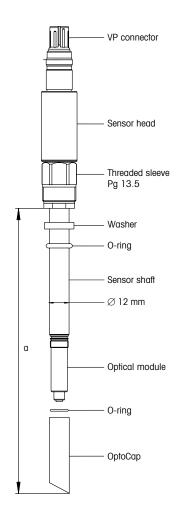
# Technical data of the InPro 6860i HD

	· · · · · · · · · · · · · · · · · · ·
Measurement technology	Optical fluorescence quenching
Measurement range	$0 \dots 60 \% O_2$ saturation
Accuracy	$\pm$ (1 % of the reading +8 ppb)
Operating temperature	060°C
Mechanical temperature resistance	−20 140 °C (32 284 °F)
Operating pressure	0.2 6 bar (0 87 psi)
Mechanical pressure resistance	Max. 6 bar (87 psi)
Steam sterilizable and autoclavable	Yes
Cable connection	VP6/VP8 (analog/digital)
Wetted membrane material	PTFE
Shaft diameter	12 mm
Available lengths (a)	125 mm, 225 mm, 325 mm, 425 mm, 595 mm
Response time t <sub>98</sub> at 25 °C Air to N <sub>2</sub>	<90s
Digital Integration (RS 485)	ISM®, Modbus™ RTU
Analog Integration	Simulated electrochemical nA signal or 4/20 mA HART active output
Power supply	24 V DC; 0.1 A
Certificates	Quality certificate, Material certificate 3.1, Surface finish certificate 2.1, ATEX certificate, USP Class VI

### **Additional information**

iSense™ 2.4/2.4 CFR

Digitally Compatible Transmitters		
M800 Process 1-/2-/4-channel		
M400 4-wire, HART™, FOUNDATION Fieldbus™		
M400 2-wire, HART, FOUNDATION Fieldbus, PROFIB	US™ PA	
M100 SM RS 485, 4-wire		
Accessories	Order Nr.	
iLink™ Multi (USB interface to PC)	30 130 631	
iLink Multi cable/set oDO (cable set)	30 355 582	






CalBox<sup>™</sup> (calibration box for calibration gas connection)

#### iSense and iLink Multi

PC software tool to calibrate sensors and to manage historic sensor data. iLink Multi connectivity tool automatically compensates for local pressure and humidity levels, delivering best possible calibration results.

30 130 614/30 283 620

52 300 400



ISM, InPro, Anti-Bubble, OptoCap, CalBox, iSense and iLink are trademarks of the METTLER TOLEDO Group.

All other trademarks are the property of their respective owners.

# www.mt.com/pro

For more information





Management System certified according to ISO 9001 / ISO 14001

# METTLER TOLEDO Group

Process Analytics Local contact: www.mt.com/pro-MOs

Subject to technical changes.
© 10/2019 METTLER TOLEDO.
All rights reserved. PA2033en A
MarCom Urdorf, CH